## **Product Data Sheet**



## OSC Series Ultra Miniature TCXO s



## **Features**

- Low Cost
- 3.0 or 5.0 Vdc Option
- Reflow Solderable
- <2.2 mm Height
- Voltage Tune Option

#### **Applications**

- · Wireless handsets, PCS, GSM, Cellular
- PCMCIA Applications
- GPS

#### **Description**

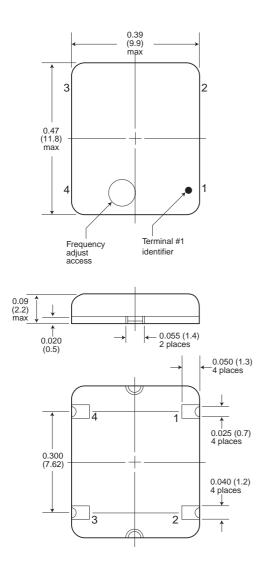
Vectron International has introduced a series of low-profile, low cost, *surface mount, Temperature Compensated Crystal Oscillators (TCXOs)* available in frequencies from 10 MHz to 50 MHz.

The OSC series low-profile (0.09 inch maximum height), surface mount TCXOs can be mounted using the standard convection reflow process. The units feature a  $\pm$ 1.5 PPM frequency vs. temperature characteristic over a -20°C to +70°C operating range and operate from a 3.0V or 5V supply. Current drain <2.0 mA. Aging <1ppm/year and phase noise is -125 dBc/Hz at 100 Hz and -150 dbc/Hz at 100 kHz.

The OSC series of TCXOs and TCVCXOs has been designed for pick-and-place mounting and reflow soldering. Units are available on tape-and-reel at no additional charge. The reel size is 2000 pcs. and is compatible with EIAJ-1009B standards. The low-cost, miniature units are ideal for wireless handsets, PCMCIA applications, and GPS receivers.

## **Performance Characteristics**

Parameter	Characteristics			
	Option A = +5 Vdc	Option B= +3 Vdc		
Frequency range:	10 MHz to 50 MHz			
Stability Options: (relative to +25°C)	$1 = \pm 1.5 \text{ ppm } -20 \text{ to } +70^{\circ}\text{C}$ $2 = \pm 2.0 \text{ ppm } -30 \text{ to } +70^{\circ}\text{C}$ $3 = \pm 2.5 \text{ ppm } -30 \text{ to } +75^{\circ}\text{C}$ $4 = \pm 5.0 \text{ ppm } -40 \text{ to } +85^{\circ}\text{C}$			
Stability vs. Supply Aging (typical):	<±0.3 ppm vs B+ of ±5% < 1.0 ppm/year at +40°C			
Input Voltage:	+5.0 Vdc ±5%	+3.0 Vdc ±5%		
Current:	<1.5 mA (10.0 to 16.8 MHz) <3.0 mA (20.1 to 35.0 MHz)	<2.0 mA (16.8 to 20.0 MHz) <4.0 mA (35.1 to 50.0 MHz)		
Output: Clipped Sinewave	+5.0 Vdc = 1.0 VP-P minimum	+3.0 Vdc = 0.7 VP-P minimum		
Load:	10 KΩ/10pf			
Mechanical trim:	±3.0 PPM min.			
Trim options:	0 = Mechanical trim, no VCO 1 = ±5.0 ppm VC & mechanical 2 = Voltage trim only ±8.0 ppm min.			
Voltage Control Input Impedence:	100KΩ minimum			
Supply Voltage:	+5.0 Vdc	+3.0 Vdc		
Control Voltage Range:	+0.5Vdc to +4.5Vdc	+0.5Vdc to +2.5Vdc		
Frequency Tolerance at 25°C:	±2.0 ppm at +2.5 Vdc	±2.0 ppm at +1.5 Vdc		
Start-up time:	<10 mS (typical) to within ±1.0 PPM			
Harmonics: 2nd harmonic 3rd harmonic Other	> 3 dBc down > 6 dBc down > 10 dBc down			
Phase Noise (typical): at 10 MHz	-80 dBc/Hz max. at 10 Hz offset -125 dBc/Hz max. at 100 Hz offset -145 dBc/Hz max. at 1 KHz offset -148 dBc/Hz max. at 10 KHz offset -150 dBc/Hz max. at 100 KHz offset			

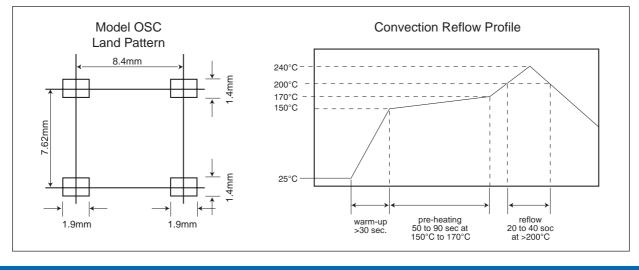


The OSC series of TCXO s and VCTCXO s has been designed for pick and place and reflow soldering. Units are available on **Tape and Reel** at no additional charge when ordering a complete reel. The reel size is 2000 pcs and is compatible with EIAJ-1009B standards. The suggested reflow profile is shown below. The TCXO may be reflowed two times. Frequency shift as a result of reflow will be <1.0PPM. Units should not be adjusted to center frequencies until at least 2 hours after reflow to allow the crystals to stabilize.

The OSC footprint is compatible with many of the previous generation 6 pin leaded TCXO s. Our **OSE** model is the same size as the OSC except it provides the two additional pads to match pad connections of 6 pin leaded TCXO s and VCTCXO s.

TCXO s are precision subsystems with tolerances measured to  $\pm 0.1$ PPM( $\pm 0.00001\%$ ). Non-hermetically sealed TCXO s should not be subjected to a wash process that will immerse the TCXO in solvents. **No clean** is the recommended procedure.

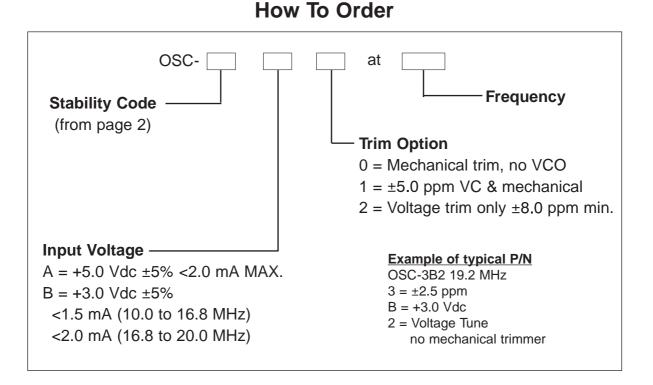
PIN 1 = VC or N/C PIN 2 = GROUND PIN 3 = OUTPUT PIN 4 = Supply



# **OSC Series Ultra Miniature TCXO s**

## **Order Information**

Standard Frequencies* (MHz)					
10.0	12.8	13.0	14.4	15.56	
16.0	19.2	19.98	20.0	25.0	



# Visit Our Website at www.vectron.com

### For additional information please contact:



Vectron International reserves the right to make changes to the product(s) and/or information contained herein without notice. No liability is assumed as a result of their use or application. No rights under any patent accompany the sale of any such product(s) or information.